This fund update was first made publicly available on 14 February 2022



#### Nikko AM NZ Investment Scheme

# NIKKO AM CONSERVATIVE FUND Fund Update

### What is the purpose of this update?

This document tells you how the Nikko AM Conservative Fund has performed and what fees were charged. The document will help you to compare the fund with other funds. Nikko AM NZ prepared this update in accordance with the Financial Markets Conduct Act 2013. This information is not audited and may be updated.

#### Description of this fund

The Fund aims to achieve a return which exceeds the benchmark return by 1.00% p.a. over a rolling three year period before fees, expenses and taxes. The Nikko AM Conservative Fund invests across a range of actively managed funds to create a diversified portfolio with a focus on lower risk assets.

Total value of the fund	\$16,444,547
The date the fund started	3 April 2018

#### What are the risks of investing?

#### **Risk indicator for Nikko AM Conservative Fund:**




The risk indicator is rated from 1 (low) to 7 (high). The rating reflects how much the value of the fund's assets goes up and down. A higher risk generally means higher potential returns over time, but more ups and downs along the way.

To help you clarify your own attitude to risk, you can seek financial advice or work out your risk profile at <u>www.sorted.org.nz/tools/investor-kickstarter</u>.

Note that even the lowest category does not mean a risk-free investment, and there are other risks that are not captured by this rating.

This risk indicator is not a guarantee of a fund's future performance. The risk indicator is based on the returns data for the five year period to December 2021<sup>1</sup>. While risk indicators are usually relatively stable, they do shift from time to time. The risk indicator will continue to be updated in future fund updates. See the product disclosure statement (PDS) for more information about the risks associated with investing in this fund.



# nikko am

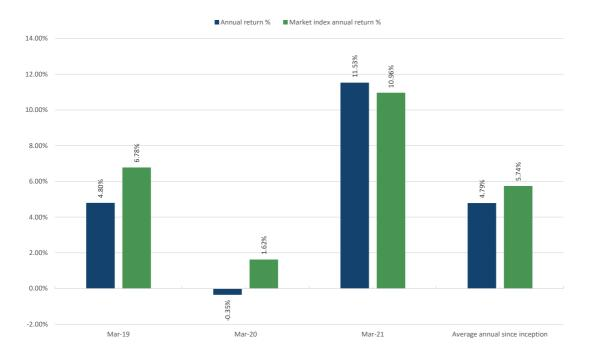
# How has the fund performed?

	Past year
Annual return	1.24%
(after deductions for charges and tax)	
Annual return	0.81%
(after deductions for charges but before tax)	
Composite of market index annual return and peer group indices annual return ( <i>reflects some deductions for charges<sup>3</sup> and no deductions for tax</i> )	1.83%

Nikko AM is relying on the Financial Markets Conduct (Market Index) Exemption Notice 2018 and have created a composite index in order to calculate the market index annual return. The Manager believes the use of a composite benchmark for these funds would be useful to investors in assessing the performance of the fund as a whole. The composite market index for each fund is made up of the index of the underlying sector funds (where an Appropriate Market Index or Peer Group Index is available) multiplied by the respective target investment mix. Some of the underlying sector fund index returns include imputation credits.

Additional information is available on the officer register at <u>https://disclose-register.companiesoffice.govt.nz/</u>.

## Annual return graph<sup>2,4</sup>



This shows the return after fund charges and tax for each year ending 31 March since the fund started. The last bar shows the average annual return since the fund started, up to 31 December 2021.

Important: This does not tell you how the fund will perform in the future.

Returns in this update are after tax at the highest prescribed investor rate (PIR) of tax for an individual New Zealand resident. Your tax may be lower.

### What fees are investors charged?

Investors in the Nikko AM Conservative Fund are charged fund charges. In the year to 31 March 2021, these were (inclusive of GST where applicable):

	% of net asset value
Total fund charges	0.73%
Which are made up of:	
Total management and administration charges	0.73%
Including:	
Manager's basic fee	0.62%
Other management and administration charges	0.11%
Total performance-based fees	0.00%

Investors may also be charged individual action fees for specific actions or decisions (for example, for withdrawing from or switching funds). See the Nikko AM Diversified Funds Product Disclosure Statement for more information about fees.

### Example of how this applies to an investor

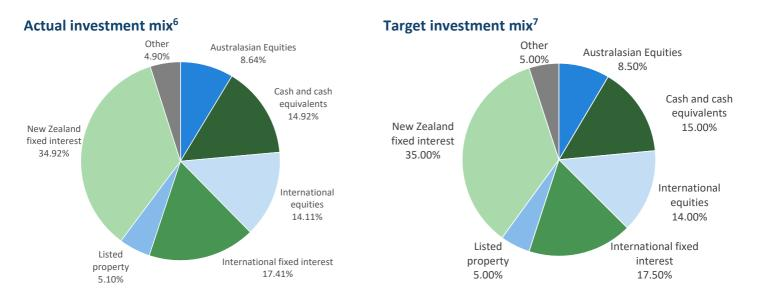
Small differences in fees and charges can have a big impact on your investment over the long term.

Simon had \$10,000 in the fund at the start of the year and did not make any further contributions. At the end of the year, Simon received a return after fund charges were deducted of \$81 (that is 0.81% of his initial \$10,000). Simon also paid no other charges. This gives Simon a total return after tax of \$124 for the year.<sup>5</sup>

# nikko am

# What does the fund invest in?

This shows the types of assets that the fund invests in.



### Top 10 investments

	Name	Percentage of fund's net asset value	Туре	Country	Credit rating (if debt securities)
1	JPM Multi Manager Alternatives Fund	4.88%	Other – interest in a diversified fund	LU	n/a
2	NZ Govt Inflation Index Bond 20/09/25	2.04%	New Zealand fixed interest	NZ	AAA
3	Japan Government 110422 0.0 Gb	2.02%	International fixed interest	JP	A+
4	Kommunalbanken AS 1.25% 02/07/2030	1.34%	New Zealand fixed interest	NZ	AAA
5	Westpac NZ 1.439% 02/24/26	1.32%	New Zealand fixed interest	NZ	AA-
6	Fisher & Paykel Healthcare	1.21%	Australasian equities	NZ	n/a
7	Housing NZ 3.42% 18/10/2028	1.12%	New Zealand fixed interest	NZ	AAA
8	Kiwibank Ltd 2.155% 20/09/2024	1.02%	New Zealand fixed interest	NZ	A+
9	Microsoft Corp	1.01%	International equities	US	n/a
10	Bank Of New Zealand Cash at Call	0.97%	New Zealand fixed interest	NZ	AA-

The total value of the top 10 investments makes up 16.93% of the net asset value of the fund.

There is currency exposure on international assets in the fund as only a portion of this is hedged. Currently the fund's foreign currency exposure is 7.6%. For more information on currency exposure please refer to the Statement of Investment Policy and Objectives (SIPO) which can be found on the Disclose register at <u>https://disclose-register.companiesoffice.govt.nz/</u>.

# nikko am

#### **Key personnel**

	Name	Current position	Time in current position	Previous or other current position	Time in previous or other current position
1	George Carter	Managing Director and Member of Investment Committee	6 years and 2 months	Director, Head of Distribution, AMP Capital Investors NZ Limited	6 years and 4 months
2	Fergus McDonald	Head of Bonds and Currency and Member of Investment Committee	21 years and 6 months	NZ Fixed Interest Portfolio Manager - Nikko Asset Management New Zealand Limited	10 years and 5 months
3	Stuart Williams	Head of Equities and Member of Investment Committee	7 years and 5 months	Portfolio Manager – OnePath (NZ) Limited	1 year and 7 months
4	James Wesley	Head of Distribution and Member of Investment Committee	8 years and 1 month	Head of Australia, Wholesale – Threadneedle Investments	3 years and 0 months
5	James Rogers	Chief Operating Officer and Member of Investment Committee	4 years and 9 months	Senior Project Manager – Nikko Asset Management New Zealand Limited	5 months and 0 months

#### **Further information**

You can also obtain this information, the PDS for the Nikko AM Diversified Funds, and some additional information from the offer register at <u>https://disclose-register.companiesoffice.govt.nz/</u>.

#### Notes

<sup>1</sup> Because the fund is less than five years old, the risk indicator uses returns data partly from returns of the fund, and partly (for the period January 2017 to March 2018) from the composite index. As a result of this, the risk indicator may provide a less reliable indicator of the potential future volatility of the fund.

 $^{\rm 2}$  Performance has been calculated from 23 April 2018, when the first investment was made in the fund.

<sup>3</sup> The peer group index for the Nikko AM Wholesale Multi-strategy Fund is net of charges. All other indices are before deductions for charges and tax.

<sup>4</sup> The bar chart shows fund returns after the deduction of fees and taxes, however, the market index returns are shown before any fees or taxes are deducted.

<sup>5</sup> For the purpose of this example, the start of the year is 1 January 2021.

<sup>6</sup> "Other" refers to the Nikko AM Wholesale Multi-strategy Fund.

<sup>7</sup> All investments in this fund update are described in New Zealand dollars.